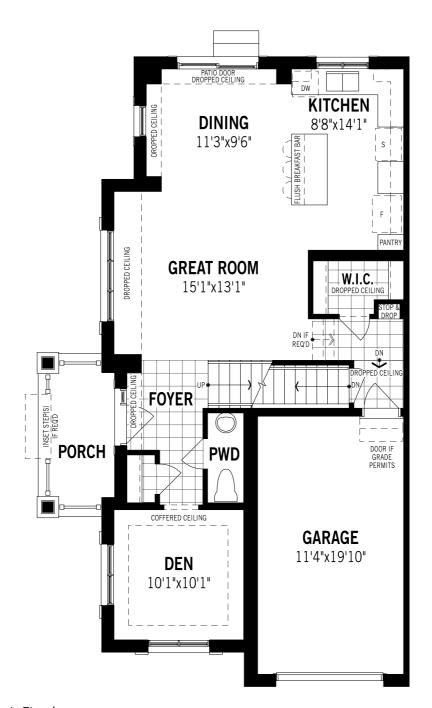


The Wellesley Corner - Ground Floor



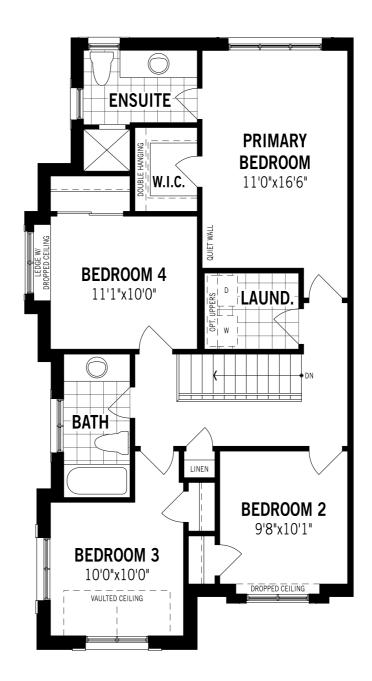
Unselected Options: Electric Fireplace

Printed on 6/13/24

Note: Actual usable floor space may vary from the stated floor area. Plans and elevations are artist's renderings and may contain options which are not standard on all models. Mattamy Homes reserves the right to make changes to these floorplans, specifications, dimensions and elevations without prior notice and without compensation. Stated dimensions and square footages are approximate and should not be used as representation of the home's usable floor space or actual size. Any square footage of a single family home or a multi-family home that is stated herein is approximate only, may vary from time to time, and remains subject to change without notice or compensation. Revision: 3/21/2024



The Wellesley Corner - Second Floor

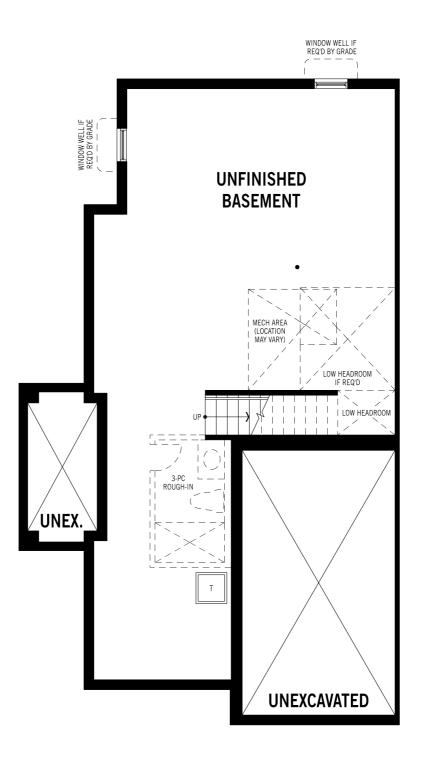


Printed on 6/13/24

Note: Actual usable floor space may vary from the stated floor area. Plans and elevations are artist's renderings and may contain options which are not standard on all models. Mattamy Homes reserves the right to make changes to these floorplans, specifications, dimensions and elevations without prior notice and without compensation. Stated dimensions and square footages are approximate and should not be used as representation of the home's usable floor space or actual size. Any square footage of a single family home or a multi-family home that is stated herein is approximate only, may vary from time to time, and remains subject to change without notice or compensation. Revision: 3/21/2024



The Wellesley Corner - Basement



Printed on 6/13/24

Note: Actual usable floor space may vary from the stated floor area. Plans and elevations are artist's renderings and may contain options which are not standard on all models. Mattamy Homes reserves the right to make changes to these floorplans, specifications, dimensions and elevations without prior notice and without compensation. Stated dimensions and square footages are approximate and should not be used as representation of the home's usable floor space or actual size. Any square footage of a single family home or a multi-family home that is stated herein is approximate only, may vary from time to time, and remains subject to change without notice or compensation. Revision: 3/21/2024